ONS Local

Overview

Tom Butterfield

05 October 2023



C Office for National Statistics

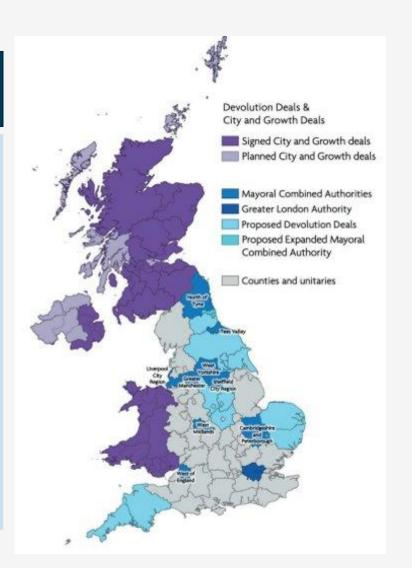
ons.local@ons.gov.uk

Background

Tackling geographical disparities

The Government's 'Levelling Up' white paper lays out plans to reduce regional inequality across a range of economic and social measures. They have committed £27.5m over the next three years to improve transparency and accountability through the creation and/or development of subnational statistical products and services

"...improve subnational data and help to improve transparency and accountability to the public – including by making interactive tools and maps available, and encouraging innovative uses of real-time data at local level, giving leaders the information they need to deliver, experiment, and evaluate swiftly and effectively."



Office for National Statistics

Levelling Up Subnational Data

An **analytical advisory service to support local decision makers** ensuring they have access to the data, statistics and analysis they need, with dedicated analysts based across the whole of the UK.



Innovative research and expanded use of **new and administrative data sources, data science and methodology** to improve timeliness, granularity and insight into local areas to support the implementation, monitoring and evaluation of the levelling up missions.

N

Transformation of economic and social indicators by increasing the granularity of subnational statistics, including GDP, household income, and other priority metrics to produce small area estimates, as well as improving the **coherence** of available statistics across the UK.



New public data access platforms for subnational users, including a suite of new dashboards, access to relevant data sets and a fully developed **digital service** to enable these users to explore subnational statistics in a single place.



Pillars of the ONS Local service

Analytical

Providing analytical advice, supporting projects, and collecting user priorities to inform ONS analysis plans

Data

Supporting users to navigate the data landscape, access data platforms and connecting to expert advice at ONS for specific data sets

Network

Hosting regular events based on analytical themes, sharing knowledge and presence within existing networks and using our political/analytical knowledge to facilitate policy making



Strategic



Building Capability

Support, inform, and advise local colleagues on a variety of opportunities across the three pillars, with the aim of continuous development of the offer

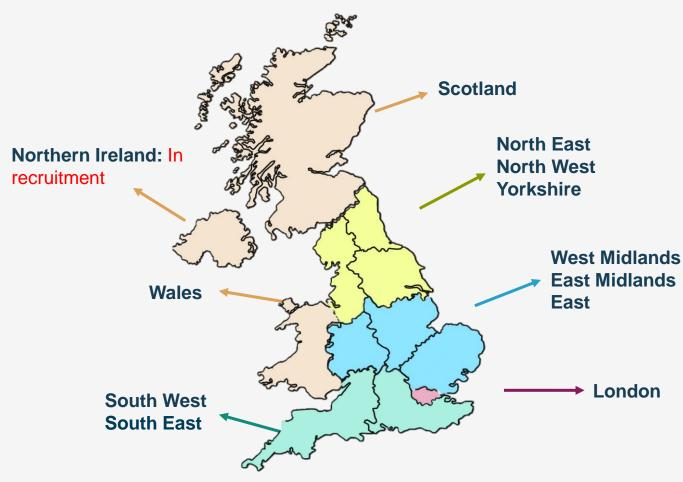
C Office for National Statistics

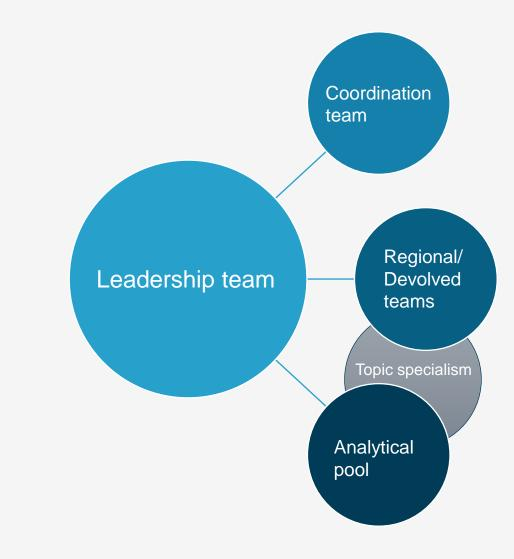
Lessons learnt





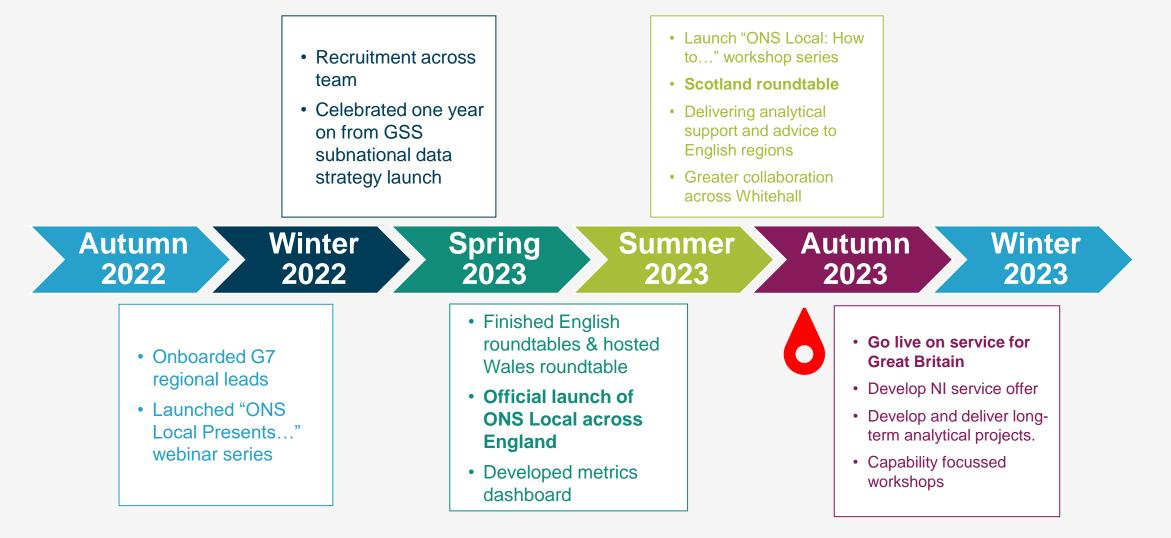
Local presence







Progress and what's coming up



Office for National Statistics

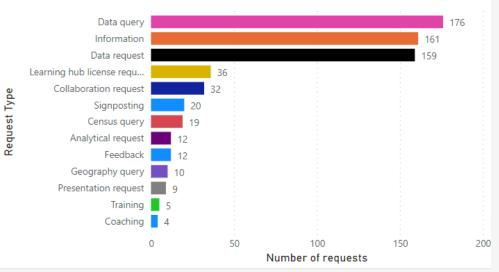
Requests and outcomes in the last 12 months..



Number of requests by topic ☆ 〒 62 Cross-cutting 112 Population 79 Labour Market Businesses 35 Economy 31 Health Cost of Living Environment 26 Transport & Mobility 26 Housing Geography Productivity 19 50 100 0 Number of requests

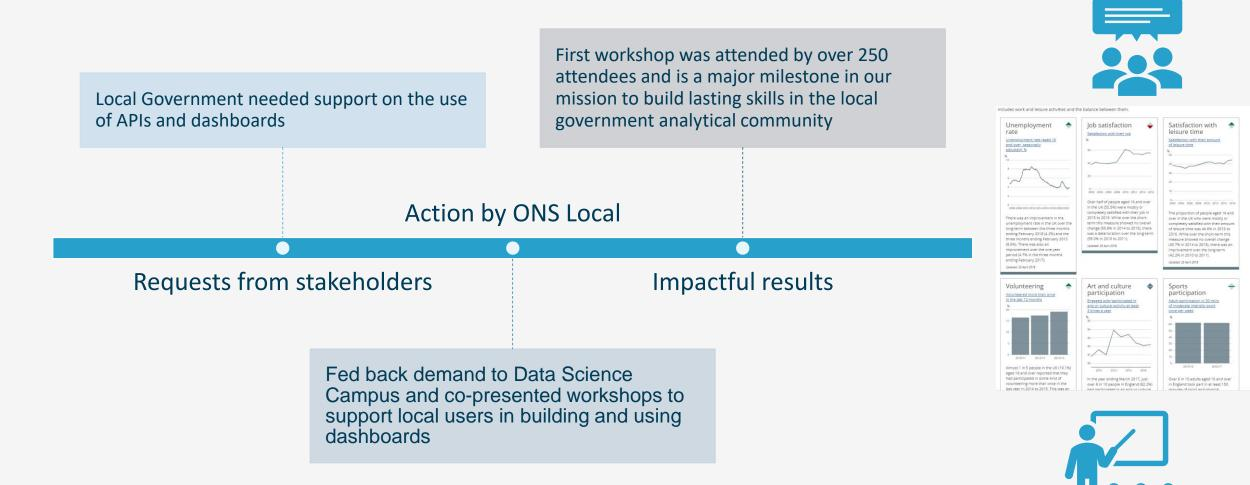
Number of requests by type

Primary Topic



Case study: API/dashboard workshops

Network





Case study: GVA geographies

The subnational GVA team reached out to ONS Local as they were in the process of building a new production system and wanted to verify that the geographies, they were producing met user need.

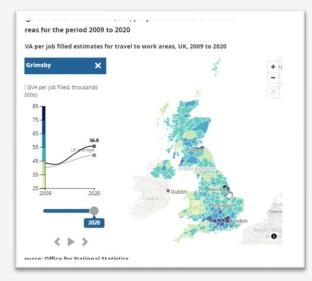
ONS Local leads contacted their stakeholders to see if there were any specific geographies they needed for their policymaking.

Requirements and lookups were then supplied to the GVA team and have been incorporated into the build process so that they will be regularly produced moving forward.

Analysts and policy makers in future will be able to monitor and evaluate economic performance in their specific areas of interest, informing future decisions on potential interventions.

Analytical









Case study: GMCA Espresso Tool


Espresso is a powerful analytical tool for insights into **public sector expenditure** and **tax generation** for all local authorities (LAs).

Elevator Pitch: Greater Manchester Combined Authority have asked for ONS assistance to update Espresso. There is currently an absence of a tool that provides a comprehensive overview of each LAs reliance on HM Treasury. This tool empowers LAs to: **build a strong case for devolution, identify proactive vs. reactionary expenditure, understand economic dependency, assess spending patterns and enable benchmarking across LAs.**

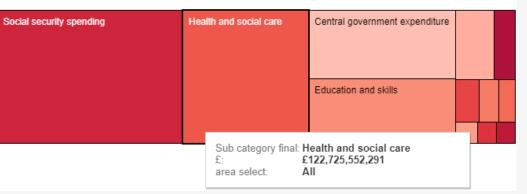
Therefore, an update will enable local authorities to have access to a modern, user-friendly platform that streamlines data processing, analysis, and reporting.

Stakeholders include **ALL** LAs, DLUHC, Data Science Campus and ONS (e.g. Local Gov. Expenditure teams).

Tax by broad categories



Expenditure by broad categories




As of June 2023, this is still in **proposal stage**. The current iteration of Espresso is <u>here</u>. Please reach out if you're interested in getting involved!

Office for National Statistics

What's coming up...

- More webinars on ONS publications and exciting stakeholder analysis
- ONS Local "How to..." Workshops in collaboration with DSC
- Regular ONS local newsletter
- Greater collaboration across departments:
 - Exploring existing networks ONSL can engage with across ONS
 - Levelling up partnerships
 - o Cross-Government London workstream
- Progress in the devolved administrations:
 - o Welsh roundtable has taken place
 - Scottish roundtable scheduled for August
 - o Northern Irish conversations ongoing









Thank you for listening

If you would like to get in touch, or sign up to our newsletter, please contact our team inbox:

• • • • •

•

 \bullet

•

ullet

•

ons.local@ons.gov.uk

Details of seminar and workshop series can be found here:

ONS Local presents | Eventbrite ONS Local Events | Eventbrite

05 October 2023

